

Suprema Feniks screen



Suprema Feniks screen












Figure1

2

Product features »>

- Trendy and Elegant (Figure 1)
 The aluminum alloy casing is simple and stylish.
- Location it is suited for various venues such as education facilities, home theatres, boardrooms, or other entertainment sites.

■ Easy Installation (Figure 2)

The installation is easy and user-friendly. The versatile design gives the user the choice of either a ceiling installation or wall mount . Once installed , it remains secure and safe.

Instructions

- 1.Please take off the tape trips from the bottom of screen.
- 2.Pull down and hold for 3 seconds, to lock screen in desired position.
- 3. Pull down a little and release the screen, the screen will return back to the case in an even pace.

Specifications

Manual Pull-Down Screen(Small Size Case)

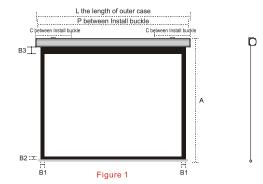
.....

Format Modle		4:3				16:9				1:1			
		FA-S72	FA-S84	FA-S100	FA-S120	FA-S77	FA-S80	FA-S92	FA-S100	FA-S60	FA-S70	FA-S72	FA-S84
Specification(in)		72	84	100	120	77	80	92	100	60x60	70x70	72x72	84x84
Viewing Area WxH	mm	1460x1100	1710x1280	2030x1520	2340x1755	1704x958	1780x1000	2030x1145	2214x1245	1520x1520	1780x1780	1830x1830	2030x2030
	in	57-13/32x43-5/16	67-5/16x50-13/32	80x59-7/8	92-1/8x69-1/16	67-3/32x37-23/32	70-1/16x39-3/8	79-7/8x45	87-3/16x49	59-27/32x59-27/32	70-1/16x70-1/16	72-1/16x72-1/16	79-7/8x79-7/8
L total length	mm	1579	1859	2199	2503	1833	1895	2199	2383	1645	1895	1949	2199
	in	62-5/32	73-3/16	86-9/16	98-11/16	72-5/32	74-5/8	86-9/16	93-13/16	64-25/32	74-39/64	76-47/64	86-37/64
A size	mm	1340	1520	1770	2005	1830	1830	1830	1830	1760	2020	2070	2330
	in	52-3/4	59-27/32	69-11/16	78-15/16	72-1/16	72-1/16	72-1/16	72-1/16	69-9/32	79-1/2	81-1/2	91-3/4
P size	mm	1533	1813	2153	2457	1787	1849	2153	2337	1599	1849	1903	2153
	in	60-5/16	71-3/8	84-3/4	96-3/4	70-11/32	72-7/8	84-3/4	92	62-7/8	72-7/8	74-7/8	84-3/4
C size	mm	300	300	400	400	300	300	400	400	200	200	200	200
	in	11-13/16	11-13/16	15-3/4	15-3/4	11-13/16	11-13/16	15-3/4	15-3/4	7-3/4	7-3/4	7-3/4	7-3/4
B1 size	mm	25	40	50	47	30	23	50	50	28	23	28	50
	in	1	1-9/16	1-31/32	1-27/32	1-3/16	29/32	1-31/32	1-31/32	1-7/64	29/32	1-1/8	1-31/32
B3 size	mm	80	80	80	80	700	650	450	350	80	80	80	80
	in	3-5/32	3-5/32	3-5/32	3-5/32	27-9/16	25-19/32	17-23/32	13-25/32	3-5/32	3-5/32	3-5/32	3-5/32
B2 size	mm	35	35	45	45	35	35	45	45	35	35	35	45
	in	1-3/8	1-3/8	1-3/4	1-3/4	1-3/8	1-3/8	1-25/32	1-25/32	1-3/8	1-3/8	1-3/8	1-3/4
Packaging LxWxH	mm	1669 x151x146	1949 x151x146	2289 x151x146	2593 x151x146	1923 x151x146	1985 x151x146	2289 x151x146	2473 x151x146	1735 x151x146	1985 x151x146	2039 x151x146	2289 x151x146
	in	65-23/32x 5-31/32x5-3/4	76-3/4x 5-31/32x5-3/4	90-1/8x 5-31/32x5-3/4	102-3/32x 5-31/32x5-3/4	75-23/32x 5-31/32x5-3/4	78-5/32x 5-31/32x5-3/4	90-7/64x 5-31/32x5-3/4	97-23/64x 5-31/32x5-3/4	68-19/64x 5-31/32x5-3/4	78-5/32x 5-31/32x5-3/4	80-9/32x 5-31/32x5-3/4	90-1/8x 5-31/32x5-3/4
Net Weight (Kg)		6.8	8.0	9.56	11.0	8.2	8.4	9.6	10.4	7.4	8.6	8.8	10.1
Gross Weight (Kg)		8.3	9.7	11.52	13.2	9.9	10.2	11.6	12.5	8.9	10.3	10.6	12.6
					Ор	tional S	creen F	abrics					
WM5		√	√	√	√	✓	✓	✓	✓	✓	✓	1	√
WM7		/	✓	√	√					✓	✓	✓	✓
GM5						√	✓	✓	✓				
GB8		√	✓	√	√					✓	✓	✓	✓

Manual Pull-Down Screen(Middle Size Case)

Format		4:	:3		1:1			
Modle		FA-S120	FA-S150	FA-S92	FA-S100	FA-S106	FA-S120	FA-S96
Specification(ir	1)	120	150	92	100	106	120	96
Viewing Area WxH	mm	2340x1755	2817x2110	2030x1145	2214x1245	2340x1320	2656x1494	2340x2340
	in	92-1/8x69-3/32	110-29/32x83-1/16	79-7/8x45-1/16	87-5/32x49	92-1/8x51-31/32	104-9/16x58-13/16	92-1/8x92-1/8
L total length	mm	2504	2987	2200	2200 2384		2504 2826	
	in	98-19/32	117-19/32	86-39/64	93-27/32	98-19/32	111-1/4	98-19/32
A size	mm	2110	2385	1830	1830 1830		2130 2130	
	in	83-1/16	93-7/8	72-1/16	72-3/64	83-7/16	83-7/16	102-15/16
P size	mm	2474	2957	2170	2354	2474	2796	2474
	in	97-13/32	116-13/32	85-7/16	92-5/16	97-13/32	110-1/16	97-13/32
C size	mm	400	500	300	300	300	400	300
	in	15-3/4	19-11/16	11-13/16	11-13/16	11-13/16	15-3/4	11-13/16
B1 size	mm	47	50	50	50	47	50	47
	in	1-27/32	1-31/32	1-31/32	1-31/32	1-27/32	1-31/32	1-27/32
B3 size	mm	50	50	430	330	550	380	50
	in	1-31/32	1-31/32	16-7/8	13	21-21/32	15	1-31/32
B2 size	mm	50	50	45	450	374	194	50
	in	1-31/32	1-31/32	1-3/4	17-11/16	14-23/32	7-5/8	1-31/32
Packaging LxWxH	mm	2580 x185x178	3063 x185x178	2276 x185x178	2460 x185x178	2580 x185x178	2902 x185x178	2580 x185x178
	in	101-9/16 x7-9/32x7	120-19/32 x7-9/32x7	89-5/8 x7-9/32x7	96-27/32 x7-9/32x7	101-9/16 x7-9/32x7	114-1/4 x7-9/32x7	101-9/16 x7-9/32x7
Net Weight (Kg)		11.6	14.1	10.1	10.8	11.7	13.1	12.2
Gross Weight (Kg)		14.2	17.1	12.4	13.3	14.3	15.9	14.8
			Optio	nal Scre	en Fabri	ics		
WM5		✓	✓	1	✓	√	✓	/
WM7		✓	✓					✓
GM5					✓	✓	_/	

Sizes and specifications are subject to change at anytime. [The tolerance for L, p is about $\pm 5 \text{mm} (3/16 \text{in})]$



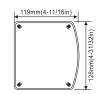






Figure 2